



Setting up communication within e-learning

Some K.U.Leuven examples that worked



EQIBELT September 25th 2008, Rijeka









It's the simplest lesson of the Internet: **it's the people stupid**. We don't have computers because we want to interact with machines; we have them because they allow us to communicate more effectively with other people.

(Douglas Rushkof, Get back in the box: innovation from inside out)







My talk

- Where do I work?
- The specific multicampus situation of K.U.Leuven
- The concept of virtual mobility
- Some concrete examples:
 - Virtual seminars
 - Virtual support initiatives for exchange students







Where do I work?















Where do I work?

AVNet

- <u>Audiovisual New Educational Technologies</u>
- Central support service of the university and 11 associated university colleges





What does AVNet do?



Development of multimedia and media systems

Production team

Compression & distribution

Media systems

Expertise & Training

2

Support of multimedia in (multicampus) education

Technical team
Innovation coach
Study centre OU

Expertise & Training









K.U.Leuven's multicampus









K.U.Leuven's multicampus

3 groups at K.U.Leuven 1 satellite campus in Kortrijk 23 sites in the Association 17 regional hospitals European partners & networks Global partners (North-South) Individual Students







The virtual mobility concept

```
11
      .001.^
      u$0N=1
      z00BAI
     1..=~.
    z@c^KX^
    ~B0s~^\
    @@$H~"
   n$0=XN:. `
   iBBBØvU1=***
   `$800cRr`vul
   FAHZugn-'
   ZZUFA@FI.`
  :BRHv n$U^-
  `ABN1
 'Onv~
           01.
e0gr
aUU`\
`R0-
```

Learning Apart Together







A definition



Virtual Mobility stands for the use of information and communication technologies (ICT) to obtain the same benefits as one would have with physical mobility but without the need to travel

elearningeuropa.info









Benefits

Access

- Non-traditional, remote audiences
- Democratisation of learning
- Flexibility
 - Any time, any place
 - Acquiring flexible ways of learning, working
- Networking
 - Collaboration
 - Competition







How?



Video communication

- Web conference
- · Video conference



AV in web2.0 (social media)



Streaming Video
• podcasting



Video lectures



Web lectures







Research in Virtual Mobility

















Some examples

- How can we connect HE institutions with each other?
 - → Virtual seminars, joint virtual courses
- How can we coach (exchange) students at a distance?
 - → Virtual support initiatives before, during and after the physical exchange







Example 1: Virtual seminars

- Guest lectures of international top experts
- 7 different locations linked by:
 - Videoconferencing
 - Live webstreaming
 - Moderated chat during the seminar (parallel discussions)
- Series of 1 evening seminar per month during academic year
- One full-day summer school during 1st week of September, f2f and virtual









www.venus-seminars.net























The Venus model

- From a didactical point of view
- From a technological point of view
- From an organisational point of view







The didactical point of view

Activities taking place before the synchronous event	during the synchronous event	after the synchronous event
Read background reading material before the seminar.	Participation in live session, listening to the lecture given by the international expert and engaging in discussion with other sites.	Visit the seminar or summer school recording and make a summary of the session as an assignment.







before – online platform, blog











during – video conference





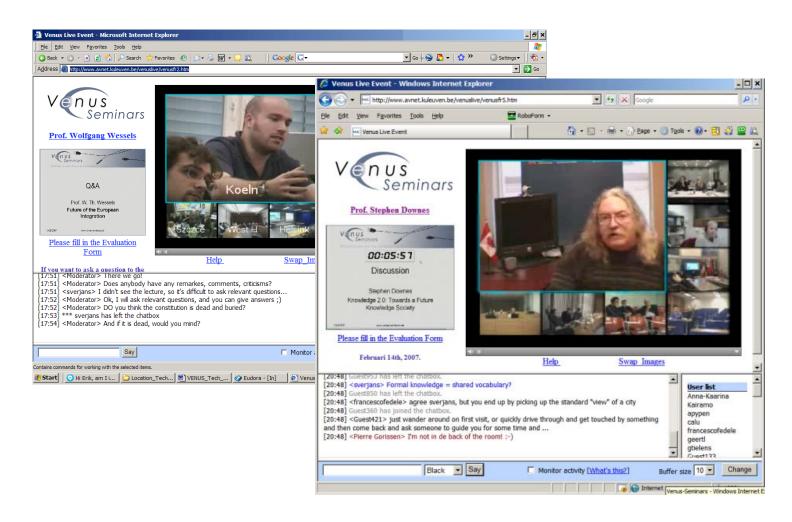








during – livestreaming and chat









after – online platform > video lecture



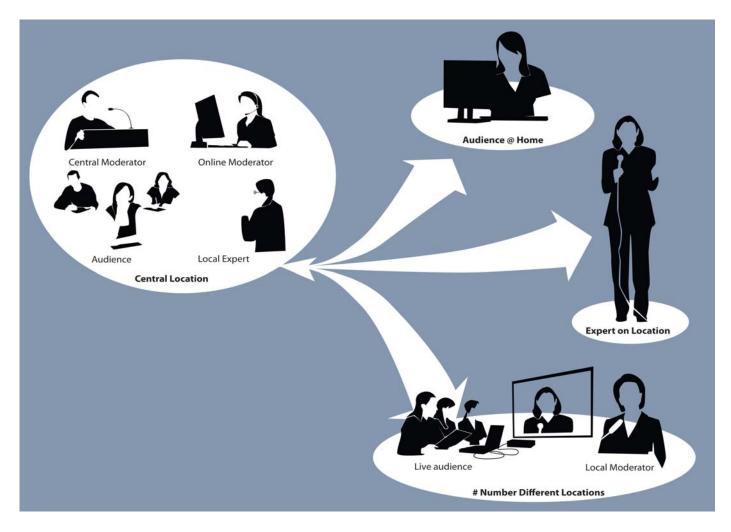








The organisational point of view









The organisational point of view

Duration	Activity	By whom?
30min	(before start) Connection of all sites via VC and stand-by	Technical staff
10min	Introduction	Central moderator
25min	Lecture	International speaker
5min	Pause	
30min	Local discussions at all participating sites	Local moderator and local expert
40min	Open discussion with all sites on VC/online	Central moderator
10min	Concluding remarks	International speaker and central moderator
	Close session	








Handbook

- Handbook 'Virtual Seminars'
 - Model
 - Examples
 - Technical guidelines
 - Roles and tasks
 - Budget
 - Evaluation, accreditation









Example 2: virtual support initiatives

BEFORE AFTER

- Orientation guidelines
- Course information
- Pre-selection tools & student selection
- Preparatory courses (language, culture, digital literacy)
- Virtual assessment and evaluation at a distance
- Virtual Alumni















Before > virtual buddy system

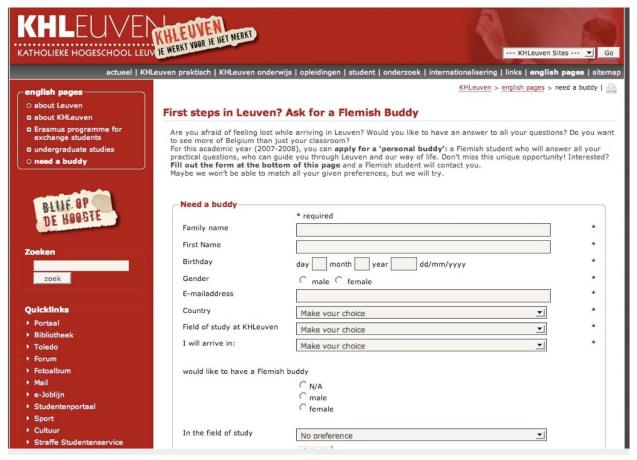
- A 'matchmaking service' to link incoming students (before their arrival) with local students from KHLeuven
- to **support** the process of getting information about the cultural, educational and practical aspects of the exchange.
- Advantages not exclusive to incoming students
- Technology: website, e-mail, Skype, MSN







Before > virtual buddy system



http://www.khleuven.be/index.php?page=288







Some reactions...

"This is an excellent way to enlarge your circle of friends and to develop friendships across borders."

"A great way to get inside information about the country and the institution you are going to!"

"An Erasmus experience at home!"









After > E-assessment

- Master European Social Security (Faculty of Law)
 - one-year international study programme in English
 - Blends regular with distance learning
- 2007-2008: need for oral examination at a distance
- Set-up of e-assessment through webconferencing

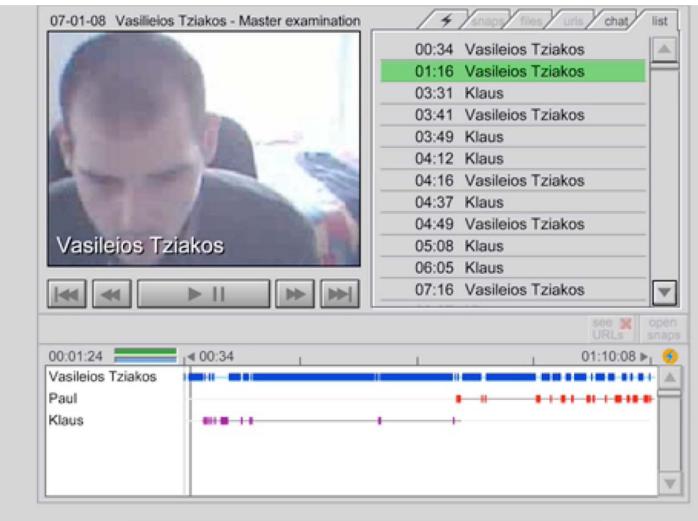








An impression...







Some reactions...

- Quality similar to F2F
- Recordings are added value
- F2F meeting for authentication
- The technology should disappear
- Time consuming
- Connectivity, crucial for timing









More information

- http://vmbase.europace.org
- Coming soon: manual on blended mobility





What did we learn?

Organisation

- Clear valuable tasks
- Clear planning, clear roles, balanced timing
- Agreements and legislations: tutoring conditions,
 (ac)creditation, languages, expectations (objectives, needs)

Pedagogy

- Didactical model?
- Student motivation, loneliness

Technology

- E-literacy (support and training)
- Access and interoperability ICT tools









Many thanks for listening!

Contact

Anneleen Cosemans

AVNet-K.U.Leuven

Kapeldreef 62

3001 Heverlee

Anneleen.cosemans@avnet.kuleuven.be





